

Instructions:

- **1.** Print out all of the mobile pages.
- Cut out all of the pieces along the dotted lines.
- Remember to ask an adult for help when cutting!

Characters:

- **1.** Punch a hole at the top of each character where the circle is located.
- **2.** Tie a piece of string to each hole.

Clouds:

- **1.** Fold the cloud piece in half along the solid line.
- 2. Glue or tape to hold together.
- Punch 4 holes at the bottom of the cloud.
- Repeat steps 1-3 for the second cloud.
- **5.** Using string, tie each of the 8 characters to the holes in the clouds.



Hang your Mobile anywhere you like!




TM & \odot 2004 DreamWorks LLC. All Rights Reserved.



TM & © 2004 DreamWorks LLC. All Rights Reserved.


Page 2




TM & \odot 2004 DreamWorks LLC. All Rights Reserved.

Page 3














Page 6



